ADEX A05R Series

5 Port Pilot Operated Solenoid Valve Rubber Seal/Sub-base Mounting type

A05RS25

2-position, single solenoid

A05RD25

2-position, double solenoid A05RD35

A05RE35

3-position, ABR connect

A05R035



Specificiations

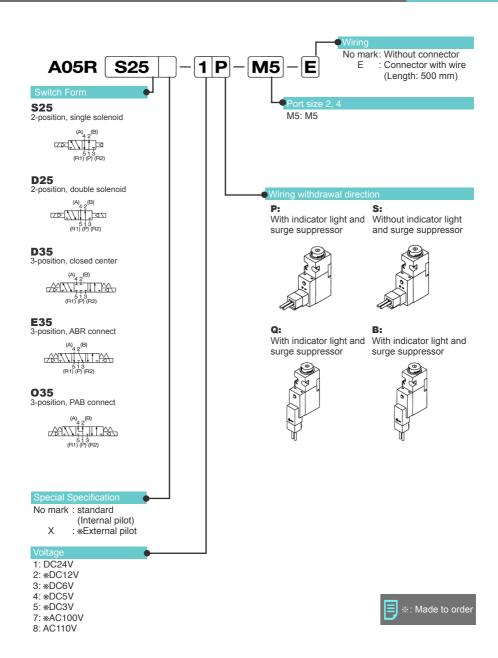
opecine	ations							
Model No.			Unit	A05RS25	A05RD25	A05RD35	A05RE35	A05RO35
Fluid	,			Non-lubricated/lubricated air				
Port size				M5				
Effective are	a		mm ²	4		3.	7	4.5
Cv value				0.22		0.2	20	0.25
Operating ambient temperature			°C	-5~50				
Pressure range			MPa	0.15~0.7	0.1~0.7	0.2~0.7		
				-0.1~0.7 For external pilot operation				
Maximum Frequency			cycle/min	600		500		
Response Time	DC	ON	S	0.010	0.010	0.010		
		OFF	S	0.010 (0.016)	_	0.015(0.021)		
	AC	ON	S	0.013	0.013	0.013		
		OFF	S	0.016	_	0.021		
Pilot air exhaut				Individual exhaust				
Manual override				Screw driver-operated locking button				
Mounting position				Free				
Shock resistance, vibration resistance			m/s ²	150/30				
Weight			g	59	76	78		



- Service kit not available
- Supply complete-dry air to avoid freezing when temperature of valve site falls below 5°C
 Pressure range of external pilot supply: 0.25~0.7MPa
 Response time in bracket () is displayed with surge suppressor
 Response time shown above is in accordance with JIB B 8375
 Effective area shown above is a value between ports 1 and 2, 4

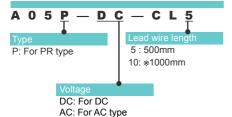
Electrical Specifications

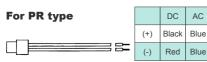
Rated voltage	DC	V	24, 12, 6, 5, 3				
			V	100, 110 (50/60Hz)			
Permissible voltage fluctuation			%	+10, -10			
Power	DC		W	0.6 (with indicator light and surge suppressor), 0.55 (without indicator light and surge suppressor)			
consumption	AC	110V	VA	1.4 (with indicator light and surge suppressor), 1.3 (without indicator light and surge suppressor)			
Grade of Insulation				JIS grade E			
Wiring				Plug-in connector			
Surge suppressor				Diode			
Indicator light				LED			





Connector with lead wire





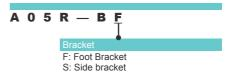
(For common use with PR type of A05, A12, and A20)

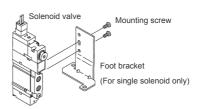
Locking cover

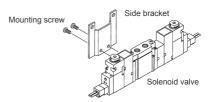


(For common use with all A05, A12, and A20)

Bracket



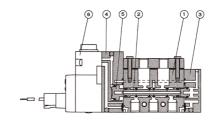




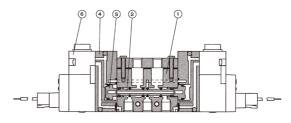
Note: Gasket(s) and mounting screws are provided (For common use with A05F)



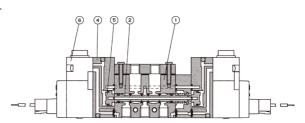
© 2-position Single solenoid



© 2-position Double solenoid



3-position Closed center3-position ABR connect3-position PAB connect

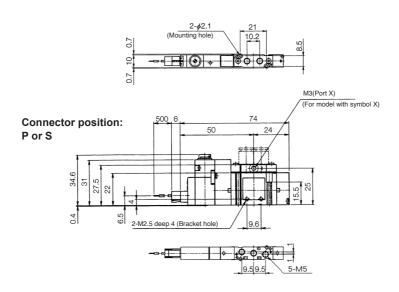


Main Component

No.	Description	Material		
1	Body	Zinc die-casting		
2	Spool assembly	Aluminium alloy¹/NBR		
3	End cover	Resin		
4	Piston head ²	Resin		
5	Piston	Resin		
6	Pilot valve	Refer to A00 Series		

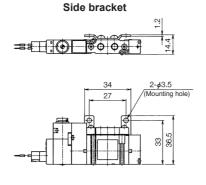


A05RS25 (Unit: mm)

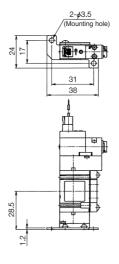


Manual locking cover

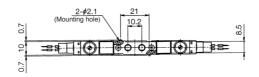


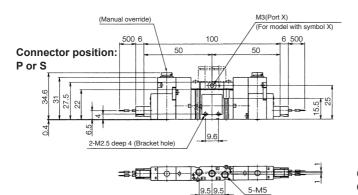


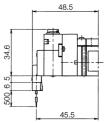
Foot bracket



A05RD25 (Unit: mm)





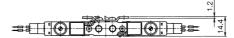


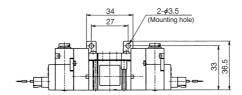
Connector position: Q or B

Manual locking cover



Side bracket

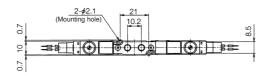


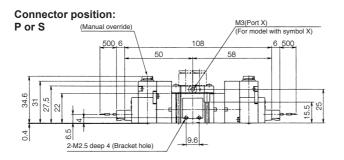


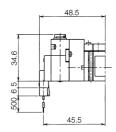


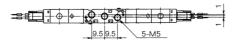
A05RD35, A05RE35, A05RO35

(Unit: mm)









Connector position: Q or B

Manual locking cover



